

Aspen Parent Portal Mobile User Guide

This guide makes it easy for families to monitor student progress by class, category, assignment, and attendance. Parents can also use Aspen Mobile to email teachers.

To access the Mobile Browser:

Open your phone browser and go to https://aspen.dcps.dc.gov/

NOTE: Aspen Mobile adjusts based on the screen size of your mobile device or browser window so what you see here may vary slightly.

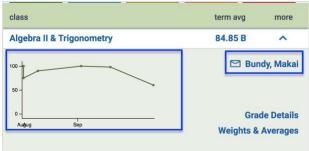
From the Home page select the Grades button to access the following:



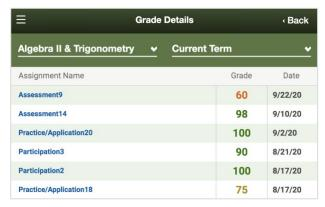
Grades and a current list of classes



- Expanding the class from the ^ provides the opportunity to
 - o Email the teacher
 - Gauge achievement



Look at Grade Details



Look at Weights & Averages



From the Home page select the Assignments button to access the following:



To view current and upcoming Assignments



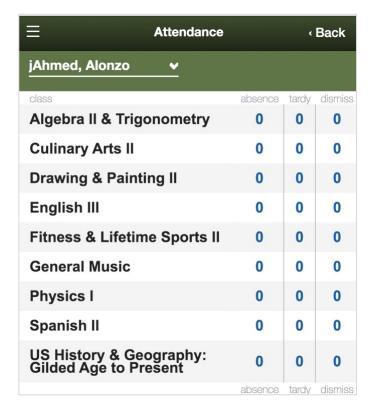
Clicking on the assignment provides additional information



From the Home page select the **Attendance** button to access the following:



o Attendance for each class can be viewed



From the Home page select the Calendar button to access the following:



 View the assignment that have been given by the teachers



Clicking on the assignment provides additional information



Clicking once again



Parent Portal Mobile Navigation Tips

Use the Back button to move between various views



 The toggles allow movement between years, terms, and students



The **Home** page provides a snapshot of what can be viewed



○ Select for additional navigational tools

